

710 mm Ø

6 POLES/POLOS



Characteristics / Características

6-710/30 3~ 400V50Hz

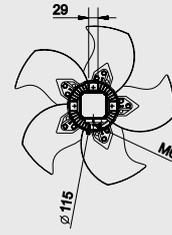
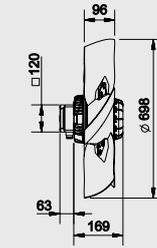
CAP = 20 uF

Is/In = 3,3

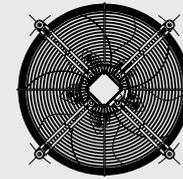
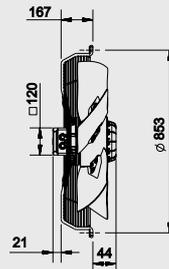
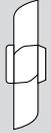
| Type / Tipo | Curve / Curva | Voltage / Tensión (V) | Point / Punto | I (A) | P (W) | N (rpm) | LwA (dB (A)) | Tmax. (°C) |
|--------------|---------------|-----------------------|---------------|-------|-------|---------|--------------|------------|
| HRB/6-710/30 | 1 | 230 | L | 2,92 | 715 | 880 | 75 | |
| | 1 | 230 | M | 3,35 | 800 | 855 | 75 | |
| | 1 | 230 | H | 3,59 | 850 | 835 | 78 | 40 |

Dimensions and Construction / Dimensiones y Construcción

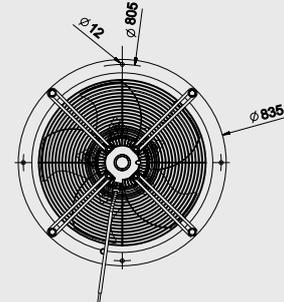
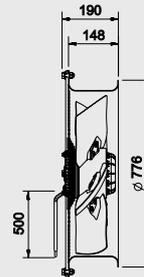
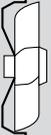
Airflow B ←



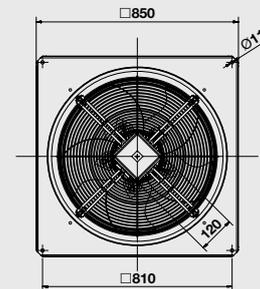
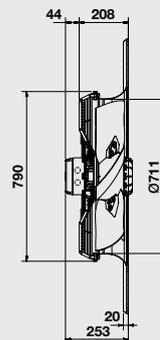
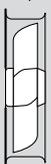
S



PN



Q



Z



Weight/Peso (Kg)

| Type / Tipo | S | PN | Q | Z |
|--------------|----|----|----|----|
| HRB/6-710/30 | 13 | 20 | 25 | 29 |